CCA-101: Fundamentals of 1**7 &** Programming Assignment -

Q1: What are the four fundamental parts of computer? Explain it with the help of diagram. Input device:- an input device is a piece of equipment used to provide data and control signals to an information processing system such as a computer or information appliance. Examples of input devices include keyboards, mouse, scanners, Digital camera, joysticks, andmicrophones.

Central processing unit(CPU):- central processing unit (CPU), also called a central processor, main processor or just processor, is the electronic circuitry within a computer that executes instructions that make up a computer program. The CPU performs basic arithmetic, logic, controlling, and input/output (I/O) operations specified by the instructions in the program. The computer industry used the term "central processing unit" as early as 1955.

Primary Memory:- Primary memory is computer memory that is accessed directly by the CPU. This includes several types of memory, such as the processor cache and system ROM. However, in most cases, primary memory refers to system RAM.

Output:- An output device is any piece of computer hardware equipment which converts information into human-readable form. It can be text, graphics, tactile, audio, and video. Some of the output devices are Visual Display Units i.e. a Monitor, Printer, Graphic Output devices, Plotters, Speakers etc.

Q2: Discuss about the classification of computers based on size and capacity? Classification of computer based on size and capacity:-Microcomputer (pc)

A microcomputer is the smallest general purpose processing system. The older pc started 8 bit processor with speed of 3.7MB and current pc 64 bit processor with speed of 4.66 GB. Examples: - **IBM PCs, APPLE computers**

b) Minicomputer: - A minicomputer is a medium-sized computer. That is more powerful than a microcomputer. These computers are usually designed to serve multiple users simultaneously (Parallel Processing). They are more expensive than microcomputers. Examples: **Digital Alpha, Sun Ultra**.

c) Mainframe computers: - Computers with large storage capacities and very high speed of processing (compared to mini- or microcomputers) are known as mainframe computers. They support a large number of terminals for simultaneous use by a number of users like ATM transactions. They are also used as central host computers in distributed data processing system.

Examples: - IBM 370, S/390.

d) Supercomputer: - Supercomputers have extremely large storage capacity and computing speeds which are many times faster than other computers. A supercomputer is measured in terms of tens of millions Instructions per second (MIPS), an operation is made up of numerous instructions. The supercomputer is mainly used for large scale numerical problems in scientific and engineering disciplines such as Weather analysis. Example- IBM **Deep Blue.**

Q3: What is the meaning of computer generation? How many Computer Generations are defined? What technologies were/are used?

Generation in computer terminology is a change in technology a computer is/was being used. Initially, the generation term was used to distinguish between varying hardware technologies. Nowadays, generation includes both hardware and software, which together make up an entire computer system. The first integrated circuits contained only a few transistors and so were called "Small-Scale Integration (SSI). They used circuits containing transistors numbering in the tens. They were very crucial in development of early computers. SSI was followed by introduction of the devices which contained hundreds of transistors on each chip, and so were called "Medium-Scale Integration (MSI)MSI were attractive economically because which they cost little more systems to be produced using smaller circuit boards, less assembly work, and a number of other advantages.

Microprocessor chips produced in 1994 contained more than three million transistors. ULSI refer to "Ultra-Large Scale Integration" and correspond to more than 1 million of transistors. However there is no qualitative leap between VLSI and ULSI, hence normally in technical texts the "VLSI" term cover ULSI.

s.no.	Volatile memory	Non volatile memory
1.	Volatile memory is the type of	Non-volatile memory is the type of memory
	memory in which data is lost as it is powered-off.	in which data remains stored even if it is powered-off.
2.	Contents of Volatile memory are stored temporarily.	Contents of Non-volatile memory are stored permanently.
3.	It is faster than non-volatile memory.	It is slower than volatile memory.
4.	RAM (Random Access Memory) is an example of volatile memory.	ROM(Read Only Memory) is an example of non-volatile memory
5.	In volatile memory, data can be easily transferred in comparison to non-volatile memory.	In non-volatile memory, data cannot be easily transferred in comparison to volatile memory.
6.	In Volatile memory, process can read and write.	In Non-volatile memory, process can only read.
7.	Volatile memory is more costly per unit size.	Non-volatile memory is less costly per unit size.

Q4: Differentiate between Volatile & Non- Volatile memories.

Q5: Distinguish among system software, application software and open source software on the basis of their features?

System software: - **System software** is a type of computer program that is designed to run a computer's hardware and application programs. If we think of the computer **system** as a layered model, the **system software** is the interface between the hardware and user applications.

Features of system software:-

System Software is closer to the system.

Generally written in a low-level language.

The system software is difficult to design and understand.

Fast in speed.

Less interactive.

Smaller in size.

Hard to manipulate

Application software:- Application software is a program or group of programs designed for end users. Examples of an application include a word processor, a spreadsheet, an accounting application, a web browser, an email client, a media player, a file viewer, simulators, a console game or a photo editor.

Features of application software:-

Perform more specialized tasks like word processing, spreadsheets, email, photo editing, etc.

It needs more storage space as it is bigger in size.

Easy to design and more interactive for the user.

Generally written in a high-level language.

Open source software:- Open-source software is a type of computer software in which source code is released under a license in which the copyright holder grants users the rights to use, study, change, and distribute the software to anyone and for any purpose. Open-source software may be developed in a collaborative public manner.

Features of open source software:-

Lesser hardware costs. ... High-quality software. ... No vendor lock-in ... Integrated management. ...

Simple license management. ...

Lower software costs. ...

Abundant support. ...

Scaling and consolidating.

Q6. a) Create a file in MS-word to insert a paragraph about yourself and save it with file name "yourself". Describe all steps involved in it.?

To open **Microsoft Word**, click on the **Word** icon ("W") on the toolbar or desktop.

An open (and blank) Word document will open on the screen.

Enter a paragraph about yourself.

When **document** is finished, click on "**File**" on the standard toolbar at the top of screen. Click on "**Save** As." Q6 b) Write steps regarding followings? To change the font style To change the font size

To change the font color To highlight (in yellow) the line that reads "need to get IMS's address".

Steps to change the font style:-

Go to Format > Font > Font. You can also press and hold. + D to open the Font dialog box.

Select the **font** and size you want to use.

Select Default, and then select yes.

Select OK.

Steps to change the font size:-

Select the text or cells with text you want to change. To select all text in a Word document, press Ctrl + A.

On the **Home** tab, click the font size in the **Font Size** box.

Steps to change font color:-

Select the text that you want to change.

On the **Home** tab, in the **Font** group, choose the arrow next to **Font Color**, and then select a color.

Q7. Create a file in MS-Word for the following document and save it with file name 'msword'. Describe all steps involved in it.

Steps of create a file in ms word:-

1. The Start button in the lower-left corner of your screen gives you access to all programs on your PC—Word included. To start Word:

choose Start \rightarrow All Programs \rightarrow Microsoft Office \rightarrow Microsoft office word.

2. And then enter the data

MS WORD

MS WORD is a widely used commercial word processor developed by Microsoft.

Ms Word is application software, which is capable of

Creating,

Editing,

Saving

Printing and type of document And save this file name "ms word".

Q8. Create a file in MS-word for the following document and save it with file name 'equations'. Describe?

All steps involved in it.

Choose Insert > Equation and choose the equation you want from the gallery. After you insert the equation the Equation Tools Design tab opens with symbols and structures that can be added to your equation.

> x2 + y5 = 30z3 + q4 = 50a2 + b8 = y2 + y8

Q9. Create a file in MS-word that convert existing highlight text to table as shown below and save it as file name 'text_to_table'. Describe all steps involved in it.

START MS WORD?

1. Click on start button and click then run option run dialog box will be appear o screen.

2. CLICK START PROGRAM-all programs- Microsoft office word 2007.

Select the text that you want.

Select the text that you want to convert, and then click **Insert** > **Table** > **Convert Text to Table**. In the **Convert Text to Table** box, choose the options you want.

Under **Table size**, make sure the numbers match the numbers of columns and rows you want. Under **AutoFit behavior**, choose how you want your table to look. Word automatically chooses a width for the table columns. If you want a different column width, choose one of these options.

Under Separate text at, choose the separator character you used in the text.

Click OK.

Q10. Create a file in MS-Word to insert a table in the document. Describe all steps involved in it. Open a blank **Word** document.

In the top ribbon, press Insert.

Click on the **Table** button.

Either uses the diagram to select the number of columns and rows you need, or click **Insert Table** and a dialog box will appear where you can specify the number of columns and rows. The blank **table** will now appear on the page.

Roll no.	Name	marks	
1	N1	60	
2	N2	70	
3	N3	80	
4	N4	90	
5	N5	40	
6	N6	50	
7	N7	77	
8	N8	44	
9	N9	88	
10	N10	55	

Q11. Create a following worksheet in MS-excel and save it with name 'book1'.

Q12. Calculate the following things of a range (C2:C11) of data in the worksheet created in question no 10.

The sum of the marks using AutoSum in a range of cells (C2:C11) Average of the marks in a range of cells (C2:C11) Highest marks in a range of cells (C2:C11) Minimum marks in a range of cells (C2:C11)

Q13 a) Describe various steps involved in the following

To modify column width of a worksheet To modify the row height of a worksheet To delete rows and columns of a worksheet

Ans:-

Steps of modify column width of worksheet:-Select the **columns** you want to **modify**. Click the Format command on the Home tab. The format drop-down menu appears. Select **Column Width**. Increasing the **column width**. The **Column Width** dialog box appears. Enter a specific measurement. Click OK.

Steps of modify column height of a worksheet:-

Locate and click the Select All button just below the name box to select every cell in the **worksheet**.

Position the mouse over a row line so the cursor becomes a double arrow.

Click and drag the mouse to increase or decrease the row **height**, then release the mouse when you are satisfied.

Steps of delete rows and column in worksheet:-

Right-click in a table cell, row, or column you want to delete.

On the menu, click **Delete** Cells.

To **delete** one cell, choose Shift cells left or Shift cells up. To **delete** the **row**, click **Delete** entire **row**. To **delete** the **column**, click **Delete** entire **column**.

Q13 b) Describe following terms in the worksheet

Absolute reference and relate

ve reference in formula?

There are two types of cell **references**: **relative** and **absolute**. **Relative** and **absolute references** behave differently when copied and filled to other cells. **Relative references** change when a **formula** is copied to another cell. **Absolute references**, on the other hand, remain constant no matter where they are copied.

Cell address

Cell address is an alphanumeric value used to identify a specific **cell** in a spreadsheet. Each **cell reference** contains one or more letters followed by a number. The letter or letters identify the column and the number represents the row.

Q14. a) What tools are available to customize our PowerPoint presentation?

The tools are available to customize our PowerPoint presentation are:-Persecutor. Persecutor is a tool used by designers to create 3D images on PowerPoint presentations. ...

Pivot Viewer. The Silver light Pivot Viewer is yet another tool frequently used by PowerPoint presentation designers. ...

Autodesk 3DS Max. ...

Visual Bee PowerPoint Add-In. ...

Smart Art. ...

Animations and Transitions. ...

Q14 b) Write the steps for the following action for creation of power point presentation Open a Blank presentation?

Steps of open a blank a document:If you already have a file open in Word.
You can create a new document by clicking File>New.
You can also use the shortcut Ctrl+N (Commanding for Mac).
To open a blank document, double-click the blank document option.

Save the presentation as Lab1.pptx.

Steps to save the presentation:-To save the presentation goes to the **file.** Click on **save as** option.

And save the presentation giving the name "Lab1.pptx."

Add a Title to the first slide: the name of your college

Steps of add a title to the slide:-

Go to the first slide of presentation.

Add the title name "abs college".

And save it by press "curls".

Type your first name and last name in the Subtitle section

Steps of type first name and last name in the subtitle section.

There are many free software packages (such as Aegis or Subtitle Workshop), that allow you to type in the subtitles yourself and lock them to a specific time code (e.g. 00:45-00:51). There is a thing you should keep in mind – adding the subtitles manually is a very time-consuming process. Moreover, you will have to dedicate some time to learn the interface and shortcuts of the software of your choice.

Add a New Slide which has a Title and Content.

Steps of add a new slide:-

In the **slide** preview pane on the left, left-click with your mouse in-between two **slides** where you want to insert a **slide**.

In the PowerPoint Ribbon, on the Home or Insert tab, click the **New Slide** option. In the drop-down menu that opens, select the type of **slide** to insert.

Q15. Write steps for creation of a set of PowerPoint slides that demonstrates your skill to use the tools of PowerPoint. It should include the following things?

Title slide &bullet list Inserting Excel Sheet Clip art and Text Slide show effects Click the **Start** button. Click **All Programs** option from the menu. Search for **Microsoft Office** from the sub menu and click it. Search for **Microsoft PowerPoint** from the submenu and click it. Go to the **"paragraph** "icon and select the bullet where you want. To insert **clip art and text** go to the i**nsert tab** and click on **clip art** and choose the picture you want to appear on page. And then to slide show effect select the entire slide and go to the **"format "**and select the slide show effect .and click on that.

Q16. What is the difference between Machine Language and High Level Language?

s.no.	Machine language	High level language
1.	It is a machine friendly language.	It is programmer friendly language.
2.	Machine language is high memory efficient.	High level language is less memory efficient.
3.	It is tough to understand.	It is easy to understand.
4.	It is complex to debug comparatively.	It is simple to debug.
5.	It is complex to maintain comparatively.	It is simple to maintain

Q17. Discuss about different data types of C programming Language?

To use any language in communication (to write/to speak), we need to understand its grammar first. In the case of a programming language like **C**, the scenario is same as in the case of a communication language. We need to understand the grammar of C programming language first. So here begins:-

Here are 4 data types in C language. They are:-

Int – This data type is used to define an integer number (-....-3,-2,-1, 0, 1, 2, 3....). A single integer occupies 2 bytes.

Char – Used to define characters. A single character occupies 1 byte.

Float – Used to define floating point number(single precision). Occupies 4 bytes.
Double – Used for double precision floating point numbers (double precision). Occupies 8 bytes.

Q18. Find the output of the following expressions?

X=20/5*2+30-5 x=30

Y=30 - (40/10+6) +10 y=30

Z= 40*2/10-2+10 Z=16

Q19. Describe the syntax of the following statements?

If – else statement syntax:if (test expression)

// statements to be executed if the test expression is true

For loop-

for (initialization Statement; testExpression; updateStatement)

// statements inside the body of loop

While loop Syntax While (condition test)

//Statements to be executed repeatedly
// Increment (++) or Decrement (--) Operation

Do-while loop - A **do...while** loop is similar to a while loop, except the fact that it is guaranteed to execute at least one time.

while (testExpression)

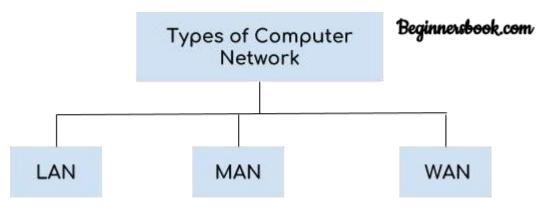
// statements inside the body of the loop

а	b	C
#include <stdio.h></stdio.h>	<pre>#include <stdio.h></stdio.h></pre>	#include <stdio.h></stdio.h>
int main()	int main()	void main()
{	{	{
int i;	int i = 1;	int a = 10, b=100;
for (i=1; i<2; i++)	while (i <= 2)	if(a > b)
{	{	printf("Largest number is
printf("IMS Ghaziabad\n");	<pre>printf("IMS Ghaziabad\n");</pre>	%d\n", a);
}	i = i + 1;	else
}	}	print("Largest number is
	}	%d\n", b);
		}
	IMS Ghaziabad	Compilation failed due to
IMS Ghaziabad	IMS Ghaziabad	following error(s).
		main.c:14:9: warning: missing
		terminating " character



1-What are the different types of networks?

A computer network is a group of computers connected with each other through a transmission medium such as cable, wire etc. In this guide, we will discuss the types of computer networks in detail.



There are mainly three types of computer networks based on their size:

- 1. Local Area Network (LAN)
- 2. Metropolitan Area Network (MAN)

3. Wide area network (WAN)

LOCAL AREA NETWORK

Local area network is a group of computers connected with each other in small places such as school, hospital, apartment etc.

2. LAN is secure because there is no outside connection with the local area network thus the data which is shared is safe on the local area network and can't be accessed outside.

3. LAN due to their small size are considerably faster, their speed can range anywhere from 100 to 100Mbps.

4. LANs are not limited to wire connection; there is a new evolution to the LANs that allows local area network to work on a wireless connection.

2. Metropolitan Area Network (MAN)

MAN network covers larger area by connections LANs to a larger network of computers. In Metropolitan area network various Local area networks are connected with each other through telephone lines. The size of the Metropolitan area network is larger than LANs and smaller than WANs (wide area networks), a MANs covers the larger area of a city or town.

3. Wide area network (WAN)

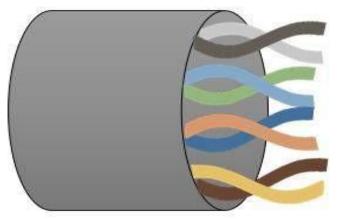
Wide area network provides long distance transmission of data. The size of the WAN is larger than LAN and MAN. A WAN can cover country, continent or even a whole world. Internet connection is an example of WAN. Other examples of WAN are mobile broadband connections such as 3G, 4G etc.

Explain the Shielded twisted pair (STP) and Unshielded twisted pair(UTP)

Unshielded twisted-pair (UTP) cable is the most prevalent type of telecommunication medium in use today. Its frequency range is suitable for transmitting both data and voice. Therefore, these are most commonly used in telephone systems.

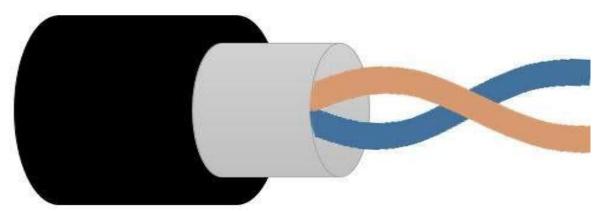
A twisted pair consists of two insulated conductors (usually copper) in a twisted configuration. Color bands are used in plastic insulation for identification. In addition, colors also identify the specific conductors in a cable and to indicate which wires belong in pairs and how they relate to other pairs in a larger bundle.

Unshielded Twisted Pair Cable



Shielded twisted-pair (STP) cable has an additional braided mesh coating or metal foil that wraps each set of insulated conductors. The metal casing intercepts the penetration of **electromagnetic noise**. It also can eradicate a phenomenon called crosstalk, which is the unwanted effect of one circuit (or channel) on another circuit (or channel).

Shielded Twisted Pair Cable



3-What is difference between baseband and broadband transmission?

S.NO BROADBAND TRANSMISSION BASEBAND TRANSMISSION

S.NO		
	BROADBAND TRANSMISSION	BASEBAND TRANSMISSION
1.	In broadband transmission,the type of signaling used is digital.	In baseband transmission, the type ofsignaling used is analog.
2.	Baseband Transmission is bidirectional in nature.	Baseband Transmission is unidirectional innature.
3.	Signals can only travel over short distances.	Signals can be travelled over long distanceswithout being attenuated.
4.	It works well with bus topology.	It is used with a bus as well as tree topology.

efficient as it does not forward packets that have errors and forward good packets selectively to correct port only. In other words, switch divides.

4. **Routers** – A router is a device like a switch that routes data packets based on their IP addresses. Router is mainly a Network Layer device. Routers normally connect LANs and WANs together and have a dynamically updating routing table based on which they make decisions on routing the data packets. Router divide broadcast domains of hosts connected through it.

5. When you move the NIC cards from one PC to another PC, does the MAC address gets transferred as well?

When you move the NIC cards from one PC to another PC, does the MAC address gets transferred as well? Yes, that's because MAC addresses are hard-wired into the NIC circuitry, not the PC. This also means that a PC can have a different MAC address when another one replaced the NIC card.

6. When troubleshooting computer network problems, what common hardware-related problems can occur?

Network Troubleshooting

In this tutorial, we are only concerned about the computer networking fault diagnosis and rectification.

Based on the type of issue, we will discuss its troubleshooting steps and tips.

Basic Network Problems

Cable Problem: The cable which is used to connect two devices can get faulty, shortened or can be physically damaged.

Connectivity Problem: The port or interface on which the device is connected or configured can be physically down or faulty due to which the source host will not be able to communicate with the destination host.

Configuration Issue: Due to a wrong configuration, looping the IP, routing problem and other configuration issues, network fault may arise and the services will get affected.

Software Issue: Owing to software compatibility issues and version mismatch, the transmission of IP data packets between the source and destination is interrupted.

Traffic overload: If the link is over utilized then the capacity or traffic on a device is more than the carrying capacity of it and due to overload condition the device will start behaving abnormally.

7. In a network that contains two servers and twenty workstations, where is the best place to install an Anti-virus program?

The best solution is to install anti-virus on all the computers in the network. This will protect each device from the other in case some malicious user tries to insert a virus into the servers or legitimate users. 8. Define Static IP and Dynamic IP? Discuss the difference between IPV4 and IPV6.

IPV4 and IPV6 are internet protocol version 4 and internet protocol version 6, IP version 6 is the new version of Internet Protocol, which is way better than IP version 4 in terms of complexity and efficiency.

:

1-IPv4 was the first version of IP. It was deployed for production in the ARPANET in 1983. Today it is most widely used IP version. It is used to identify devices on a network using an addressing system.

The IPv4 uses a 32-bit address scheme allowing to store 2^32 addresses which is more than 4 billion addresses. Till date, it is considered the primary Internet Protocol and carries 94% of Internet traffic.

2-Ipv6- is the most recent version of the Internet Protocol. Internet Engineer Taskforce initiated it in early 1994. The design and development of that suite is now called IPv6.

This new IP address version is being deployed to fulfill the need for more Internet addresses. It was aimed to resolve issues which are associated with IPv4. With 128-bit address space, it allows 340 unique address space. IPv6 also called (Internet Protocol next generation).

9. Discuss TCP/IP model in detail?

TCP/IP Model helps you to determine how a specific computer should be connected to the internet and how data should be transmitted between them. It helps you to create a virtual network when multiple computer networks are connected together. The purpose of TCP/IP model is to allow communication over large distances.

TCP/IP stands for Transmission Control Protocol/ Internet Protocol. TCP/IP Protocol Stack is specifically designed as a model to offer highly reliable and end-to-end byte stream over an unreliable internetwork.

The functionality of the TCP IP model is divided into four layers, and each includes specific protocols.

TCP/IP is a layered server architecture system in which each layer is defined according to a specific function to perform.

All these four TCP/IP layers work collaboratively to transmit the data from one layer to another. `1-Application Layer.

2-Transport Layer.

3-Internet Layer.

4-Network Interface.

10. What is a Web Browser (Browser)? Give some example of browsers.

A web browser, or browser for short, is a computer software application that enables a person to locate, retrieve and display content such as web pages, images, video, as well as other files on the World Wide Web.

Browsers work because very web page, image, and video on the web has its own unique Uniform Resource Locator (URL), allowing the browser to identify the resource

1-Google Chrome

Chrome, created by internet giant Google, is the most popular browser in the USA, perceived by its computer and smart phone users as fast, secure, and reliable. There are also many options for customization in the shape of useful extensions and apps that can be downloaded for free from the Chrome Store.

2-Apple Safari

Safari is the default on Apple computers and phones, as well as other Apple devices. It's generally considered to be an efficient browser, its slick design being in keeping with the ethos of Apple. Originally developed for Macs, Safari has come to be a significant force in the mobiles market, due to the domination of I Phones and I Pads. Unlike some of the other browsers listed, Safari is exclusive to Apple

3-Microsoft Internet Explorer and Edge

Although it has been discontinued, Internet Explorer is worthy of a mention as it was the go-to browser in the early days of the internet revolution with usage share rising to 95% in 2003. However, its relatively slow start-up speed meant that many users turned to Chrome and Firefox in the years that followed. In 2015, Microsoft announced that Microsoft Edge would replace Internet Explorer as the default browser on Windows 10, making Internet Explorer 4-Mozilla Firefox

Unlike Chrome, Safari, Internet Explorer, and Microsoft Edge, Firefox is an open-source browser, created by community members of the Mozilla Foundation. It is perhaps the most customizable of the main browsers with many add-ons and extensions to choose from. In late 2003, it had a u .s. A.

5-Opera

Another web browser worthy of mention is Opera, which is designed for Microsoft Windows, Android, I O S, m a c O S, and Linux operating systems. It has some interesting features and is generally considered to be a reliable option by many users. Many of its earlier features have gone on to be incorporated into rival browsers. It also has a distinct user interface. At the time of writing, Opera has a usage of just 2.28% but remains influential, albeit from the fringes.

11. What is a search engine? Give example.

A search engine is software accessed on the INTERNET that searches a DATABASE of information according to the user's QUERY. The engine provides a list of results that best match what the user is trying to find. Today, there are many different search engines available on the Internet, each with its own abilities and features. The first search engine ever developed is considered ARCHIE, which was used to search for FTP files, and the first text-based search engine is considered VERONICA. Currently, the most popular and well-known search engine is GOOGLE. Other popular search engines include AOL,ASK.COM, BAIDU, BING,DUCKDUCKGO and YAHOO

Google

Google Search Engine is the best search engine in the world and it is also one of most popular products from Google. Almost 70 percent of the Search Engine market has been acquired by Google. The tech giant is always evolving and looking to improve the search engine algorithm to provide best results to the end-user. Although Google appears to be the biggest search engine, as of 2015 YouTube is now more popular than Google (on desktop computers).

2. Bing

Bing is Microsoft's answer to Google and it was launched in 2009. Bing is the default search engine in Microsoft's web browser. At Bing, they are always striving to make it a better search engine but it's got a long way to go to give Google competition. Microsoft's search engine provides different services including image, web and video search along with maps. Bing introduced Places (Google's equivalent is Google My Business), this is a great platform for business to submit their details to optimize their search results.

3. Yahoo

Yahoo & Bing compete more with each other than with Google. A recent report on netmarketshare.com tells us that Yahoo have a market share of 7.68 percent. Although a leader as a free email provider, this is declining significantly though with their recent acknowledgement that User Details & Passwords where hacked last year.

4. Baidu

Baidu is the most used search engine in China and was founded in Jan, 2000 by Chinese Entrepreneur, Eric Xu. This web search is made to deliver results for website, audio files and

images. It provides some other services including maps, news, cloud storage and much more.

12. What is the Internet & WWW? What is the uses internet in our daily life?

The internet is the wider network that allows computer networks around the world run by companies, governments, universities and other organisations to talk to one another.

WWW-The World Wide Web (WWW), commonly known as the Web, is an information system where documents and other web resources are identified by Uniform Resource Locators (URLs, such as https://example.com/), which may be interlinked by hypertext, and are accessible over the Internet.

The Internet innovated our daily life.Positive use of the Internet makes our lives easy and simple. The Internet provides us useful data, information, and knowledge for personal, social, and economic development and it is up to us to utilize our time on the World Wide Web in a productive manner

1-online booking
 2-costructive communication
 3- Uses of the internet in effective education
 4-uses of the internet in the research.
 5-online banking
 6- Job searching.

13. What is an Internet Service Provider? Give some example of ISP in India.

Internet service provider (ISP)- is an organization that provides services for accessing, using, or participating in the Internet. Internet service providers can be organized in various forms, such as commercial, community-owned, non-profit, or otherwise privately owned.

Give some example ISP. 1-AIRTEL 2-RELIANCE 3-JIO 4-BSNL

14. Discuss the difference between MAC address, IP address and Port address?

MAC Address stands for Media Access Control Address. IP Address stands for Internet Protocol Address.

MAC Address is a six byte hexadecimal address.	IP Address is either four byte (IPv4) or six byte (IPv6) address.
A device attached with	A device attached
MAC Address can	with IP Address can
retrieve by ARP	retrieve by RARP
protocol.	protocol.
NIC Card's	Internet Service
Manufacturer provides	Provider provides IP
the MAC Address.	Address.
MAC Address is used to ensure the physical address of computer.	IP Address is the logical address of the computer.

15. How do we view my Internet browser's history?

In a Microsoft Edge browser window, open the history menu using the keyboard shortcut ctrl+H. You can also access this menu with the following steps;

First of all-ON YOUR COMPUTER-OPEN CHROME

2 Then-AT THE TOP RIGHT, CLICK MORE.

4-CLICK HISTORY

This menu allows you to view the pages you've visited in chronological order.

CCA-103: Communication E Soft Skills Assignment

1. Elaborate the process & elements of Communication in detail through suitable examples. Communication process as such must be considered a continuous and dynamic inter-action, both affecting and being affected by many variables.

(1) Sender:

The person who intends to convey the message with the intention of passing information and ideas to others is known as sender or communicator.

(2) Ideas:

This is the subject matter of the communication. This may be an opinion, attitude, feelings, views, orders, or suggestions.

(3) Encoding:

Since the subject matter of communication is theoretical and intangible, its further passing requires use of certain symbols such as words, actions or pictures etc. Conversion of subject matter into these symbols is the process of encoding.

(4) Communication Channel:

The person who is interested in communicating has to choose the channel for sending the required information, ideas etc. This information is transmitted to the receiver through certain channels which may be either formal or informal.

(5) Receiver:

Receiver is the person who receives the message or for whom the message is meant for. It is the receiver who tries to understand the message in the best possible manner in achieving the desired objectives.

(6) Decoding:

The person who receives the message or symbol from the communicator tries to convert the same in such a way so that he may extract its meaning to his complete understanding.

(7) Feedback:

Feedback is the process of ensuring that the receiver has received the message and understood in the same sense as sender meant it.

CCA-104: Web Technologies Assignment

Q1. Write html and css for the following using div

For header and footer

```
<! DOCTYPE html>
<html lang="en">
<head>
<title>CSS Template</title>
<meta charset="utf-8">
<meta name="viewport" content="width=device-width, initial-scale=1">
<style>
* {
box-sizing: border-box;
}
body {
font-family: Arial, Helvetica, sans-serif;
}
/* Style the header */
header {
 background-color: #666;
 padding: 30px;
text-align: center;
font-size: 35px;
color: white;
}
/* Create two columns/boxes that floats next to each other */
nav {
float: left;
width: 30%;
 height: 300px; /* only for demonstration, should be removed */
 background: #ccc;
 padding: 20px;
}
/* Style the list inside the menu */
nav ul {
list-style-type: none;
padding: 0;
}
```

```
article {
 float: left;
 padding: 20px;
 width: 70%;
 background-color: #f1f1f1;
 height: 300px; /* only for demonstration, should be removed */
}
/* Clear floats after the columns */
section:after {
 content: "";
 display: table;
 clear: both;
}
/* Style the footer */
footer {
 background-color: #777;
 padding: 10px;
 text-align: center;
 color: white;
}
/* Responsive layout - makes the two columns/boxes stack on top of each other instead of next
to each other, on small screens */
@media (max-width: 600px) {
 nav, article {
  width: 100%;
  height: auto;
}
}
</style>
</head>
<body>
<h2>CSS Layout Float</h2>
In this example, we have created a header, two columns/boxes and a footer. On smaller
screens, the columns will stack on top of each other.
Resize the browser window to see the responsive effect (you will learn more about this in
our next chapter - HTML Responsive.)
<header>
 <h2>Cities</h2>
</header>
```

```
<section>
<nav>
<a href="#">London</a>
<a href="#">Paris</a>
<a href="#">Tokyo</a>
</nav>
```

<article>

<h1>London</h1>

London is the capital city of England. It is the most populous city in the United Kingdom, with a metropolitan area of over 13 million inhabitants.

Standing on the River Thames, London has been a major settlement for two millennia, its history going back to its founding by the Romans, who named it Londinium.

</section>

```
<footer>
Footer
</footer>
```

</body> </html>

For navigation

```
<!DOCTYPE html>
<html>
<title>W3.CSS</title>
<meta name="viewport" content="width=device-width, initial-scale=1">
<link rel="stylesheet" href="https://www.w3schools.com/w3css/4/w3.css">
<body>
<div class="w3-container">
<h2>Navigation Bars</h2>
The <strong>w3-bar</strong> class is a container for displaying HTML elements
horizontally.
The <strong>w3-bar-item</strong> class defines the container elements.
It it a perfect tool for creating navigation bars:
```

```
<div class="w3-bar w3-black">
<a href="#" class="w3-bar-item w3-button">Home</a>
<a href="#" class="w3-bar-item w3-button">Link 1</a>
<a href="#" class="w3-bar-item w3-button">Link 2</a>
<a href="#" class="w3-bar-item w3-button">Link 2</a>
<a href="#" class="w3-bar-item w3-button">Link 3</a>
```

</body>

For content:-

HTML

```
<div class="shadowbox">
    Here's a very interesting note displayed in a
    lovely shadowed box.
</div>
```

CSS

```
.shadowbox {
  width: 15em;
  border: 1px solid #333;
  box-shadow: 8px 8px 5px #444;
  padding: 8px 12px;
  background-image: linear-gradient(180deg, #fff, #ddd
40%, #ccc);
}
```

For Sidebar

Step 1) Add HTML:

```
<!-- Side navigation -->
<div class="sidenav">
  <a href="#">About</a>
  <a href="#">Services</a>
  <a href="#">Clients</a>
  <a href="#">Contact</a>
</div>
<!-- Page content -->
<div class="main">
  . . .
</div>
Step 2) Add CSS:
/* The sidebar menu */
.sidenav {
  height: 100%; /* Full-height: remove this if you want
"auto" height */
 width: 160px; /* Set the width of the sidebar */
  position: fixed; /* Fixed Sidebar (stay in place on
scroll) */
  z-index: 1; /* Stay on top */
 top: 0; /* Stay at the top */
  left: 0;
  background-color: #111; /* Black */
  overflow-x: hidden; /* Disable horizontal scroll */
 padding-top: 20px;
}
```

```
/* The navigation menu links */
.sidenav a {
  padding: 6px 8px 6px 16px;
  text-decoration: none;
  font-size: 25px;
  color: #818181;
  display: block;
}
/* When you mouse over the navigation links, change their
color */
.sidenav a:hover {
 color: #f1f1f1;
}
/* Style page content */
.main {
  margin-left: 160px; /* Same as the width of the sidebar
*/
  padding: 0px 10px;
}
/* On smaller screens, where height is less than 450px,
change the style of the sidebar (less padding and a
smaller font size) */
@media screen and (max-height: 450px) {
  .sidenav {padding-top: 15px;}
  .sidenav a {font-size: 18px;}
}
```

Q3. Write a Program to display count, from 5 to 15 using PHP loop as given below.

```
<?php
$count = 5;
while($count <= 15)
{
    echo $count;
    echo "<br>";
    $count++;
}
}
```

Q4. Write a program in javascript for Unit Conversion from Kilometer (km) to Centimeter (cm). use of message box is necessary .

```
<!DOCTYPE html>
<html>
<title>cm to Kilometers Length Converter</title>
<body>
```

```
<h2>Length Converter</h2>
Type a value in the cm field to convert the value to Kilometers:
```

```
<label>cm</label><label>cm</label><label>cm</label><label>cm</label><label>cm</label><label><label><label><label><label><label><label><label><label><label><label><label><label><label><label><label><label><label><label><label><label><label><label><label><label><label><label><label><label><label><label><label><label><label><label><label><label><label><label><label><label><label><label><label><label><label><label><label><label><label><label><label><label><label><label><label><label><label><label><label><label><label><label><label><label><label><label><label><label><label><label><label><label><label><label><label><label><label><label><label><label><label><label><label><label><label><label><label><label><label><label><label><label><label><label><label><label><label><label><label><label><label><label><label><label><label><label><label><label><label><label><label><label><label><label><label><label><label><label><label><label><label><label><label><label><label><label><label><label><label><label><label><label><label><label><label><label><label><label><label><label><label><label><label><label><label><label><label><label><label><label><label><label><label><label><label><label><label><label><label><label><label><label><label><label><label><label>
```

```
<script>
function LengthConverter(valNum) {
```

```
document.getElementById("outputKilometers").innerHTML=valNum/10 0000;
```

} </script> </body> </html

